

Think-Tank Part 2

Lorain County Strategic Action Plan Future Think-Tank PART 2





Lorain County – Future Think-Tank

Part 1 – Explore Future Trends

- Macro trends shaping the future
- Key drives shaping the future
- Rating future impact of drivers

Part 2 – Build scenarios

- Develop plausible scenarios of the future
- Identify expected and preferred futures
- Build strategic pillars





Key Drivers:

What key drivers do you think are most important for the future of Lorain County?

(Key drivers are events, trends, developments, catalysts or forces that actively influence or cause change.)



Key Drivers – [list developed in Think-Tank- Part 1]

- 1. Industry and business make-up
- 2. Co-ordination of services
- 3. School readiness
- 4. Waterfront redevelopment
- 5. Auto industry investment and expansion
- 6. Education level of residents
- 7. Impact of climate change
- 8. Electrification of the world
- 9. Community collaboration
- 10.Access to community resources
- 11.Impact of LCCC

- 12. Empowering youth
- 13. Innovative public policy
- 14. Protection of natural resources
- 15. Creating diverse and educated workforce
- 16. Infrastructure conflict
- 17. Transportation infrastructure
- 18. Safe and affordable housing
- 19. Incentives to attract businesses
- 20. Aging demographics
- 21. Silicon technologies
- 22. Functioning County government





Lorain County Strategic Action Plan

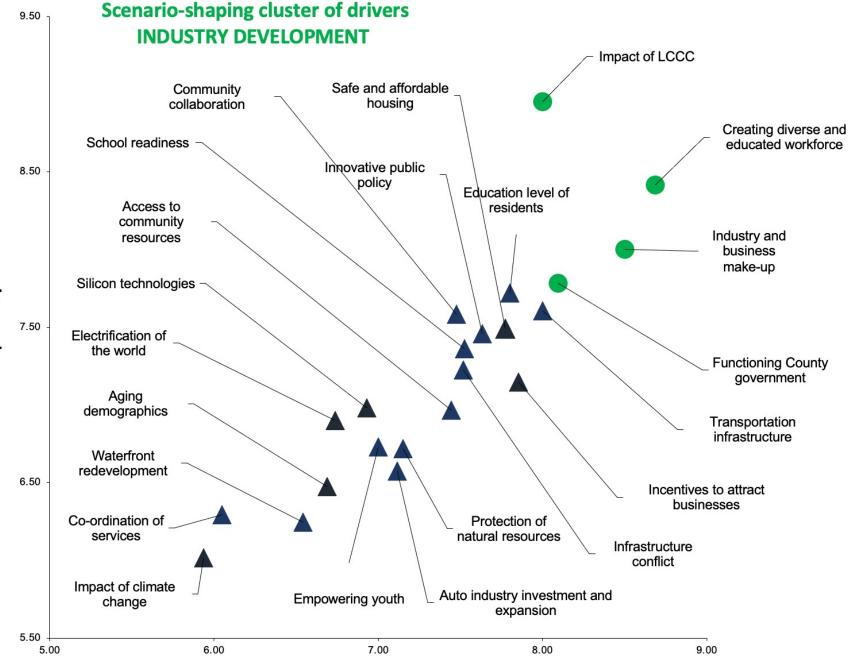
Think-Tank Workshop Day 1

Monday, October 30, 2023

Rate each driver in terms of likely future impacts on the following dimensions for Lorain County.

IMPACT SCALE: 1 = Low relative future impact; 10 = Very high relative future impact

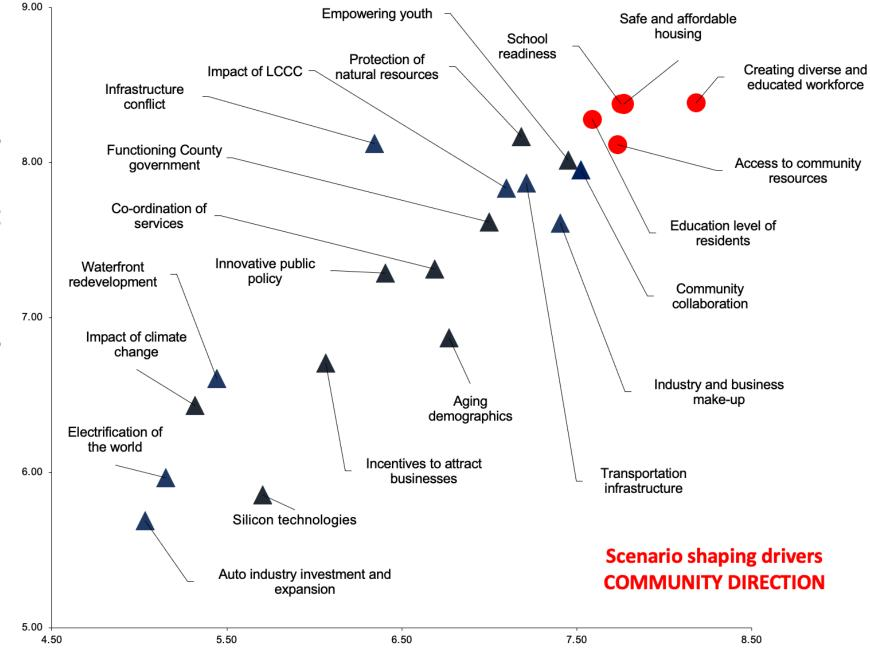
	Dimensions			
Driver	Overall economic size and relative performance	Adaptability and resilience of the economy	Social fabric and cohesion	Quality of life and opportunity
1				
2				
3				
4			S	coring future impac of each driver –
5				individual scoring
6				
7				
8				



Overall economic size and relative performance

Economic adaptability and resilience

9.50



Social fabric and regional cohesion

Quality of life and opportunity

Future-splitting themes – based on clusters of drivers

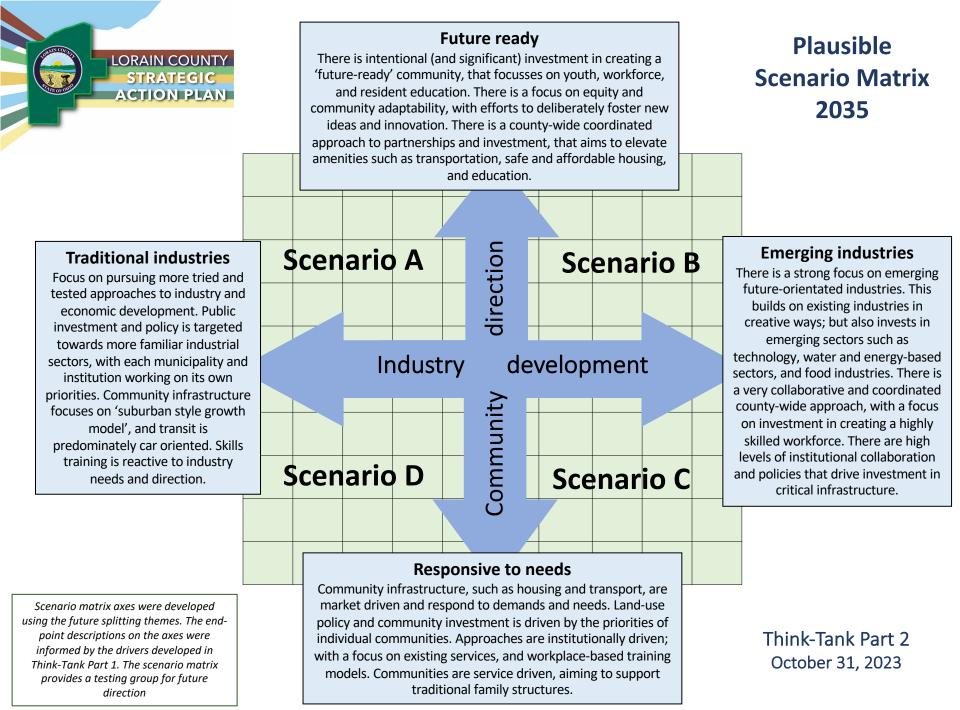
Industry development

- Impact of LCCC
- Creating diverse and educated workforce
- Industry and business makeup
- Functioning County government

Community Direction

- Creating diverse and educated workforce
- Safe and affordable housing
- Access to community resources
- School readiness
- Education level of residents

Key drivers were clustered under future splitting themes – based on data in scatter plot. There are part of the data set used to formulate the scenario matrix



Scenario Characteristics - Dimensions to Consider

Built Environment and Economic Characteristics

- Businesses and industry types and locations
- Neighborhood and household prosperity levels
- Commercial development and density
- Housing types, sizes, prices and affordability
- Community amenities types and locations
- Cost of living and services
- Connectivity, accessibility and transportation

Community and Social Values Characteristics

- Population makeup, growth and locations
- Underlying community values and ethos
- Community engagement and social fabric
- Levels of collaboration and partnership
- Workforce profiles and commuting patterns
- Role and performance of the educational system
- Community reputation and outlook

Environmental and Landscape Characteristics

- City and neighborhood character
- Land use allocation, use of green and open spaces
- Ecological and environmental health and quality
- Water quality, preservation and access
- Resource management systems and waste levels

SUGGESTED TOPICS



SCENARIO CHARACTERISTICS Lorain County Think-Tank Day 2 | October 31, 2023 **SCENARIO NAME:** Economy & Industry - Predicted Characteristics in 2035: **Community & Social Fabric - Predicted Characteristics in 2035:** Built Environment & Landscape - Predicted Characteristics in 2035:

Q 0=

HEADLINE NEWS - SCENARIO:_


0 0 18

Lorain County Think-Tank Day 2 | October 31, 2023

NY

0

a





Avoiding potential pitfalls.....

- Stay in your swim lane (your scenario)
- Don't try to 'fix' the scenario
- We are doing objective forecasting and predictive don't get emotionally hooked
- We are exploring possible futures; not deciding on preference
- Scan and predict widely don't get micro-focused
- Make it a group discussion, everyone has a perspective to contribute





Key Group Roles


- Facilitator(s) Recorders
- Timekeeper Presenter(s)

Suggested Scenario Group timeline

(elapsed time - minutes)

- 00 min Group to meet and scope out scenario (10m)
- 10 min Develop Characteristics & Narratives (30m)
- 40 min Develop Headlines News 2025, 2030, 2040 (15m)
- 55 min Short scenario name and description (5m)
- 60 min Return; ready to present



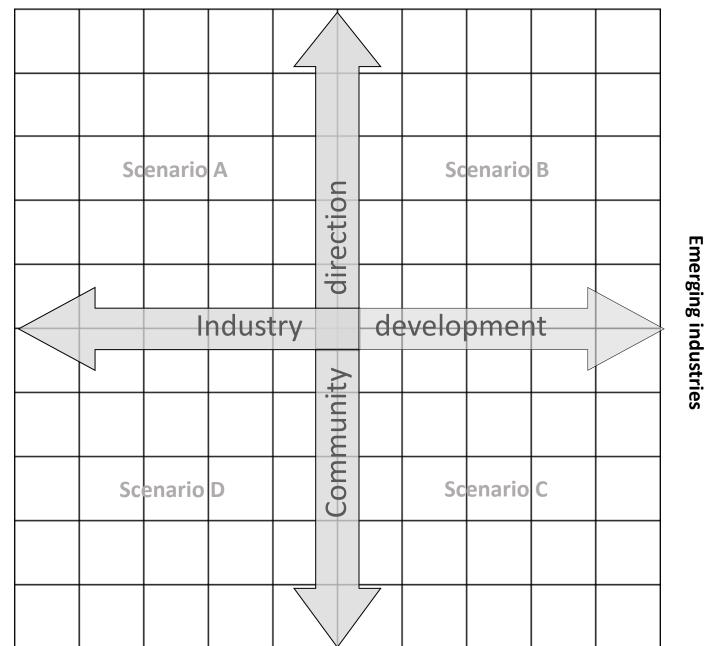


Lorain County Strategic Action Plan Expected, Preferred and Least Desirable Futures Heatmaps

Expected, Preferred and Least Desirables of the Future – What do you think?

- 1. LEAST DESIRABLE FUTURE The Least Desirable Future is the future that you think will be most undesirable (or least optimal or least desired) future in 2035.
- 2. EXPECTED FUTURE: The Expected Future is the future you expect most likely to eventuate by 2035, if existing trends and trajectory persists.
- **3. PREFERRED FUTURE**: The Preferred Future is the future you think is optimal and creates the best outcome for Lorain County in 2035.





Plausible

Scenario Matrix

2035

FUTURES

- LEAST DESIRABLE FUTURE (L)
- EXPECTED FUTURE (E)
- PREFERRED FUTURE (P)

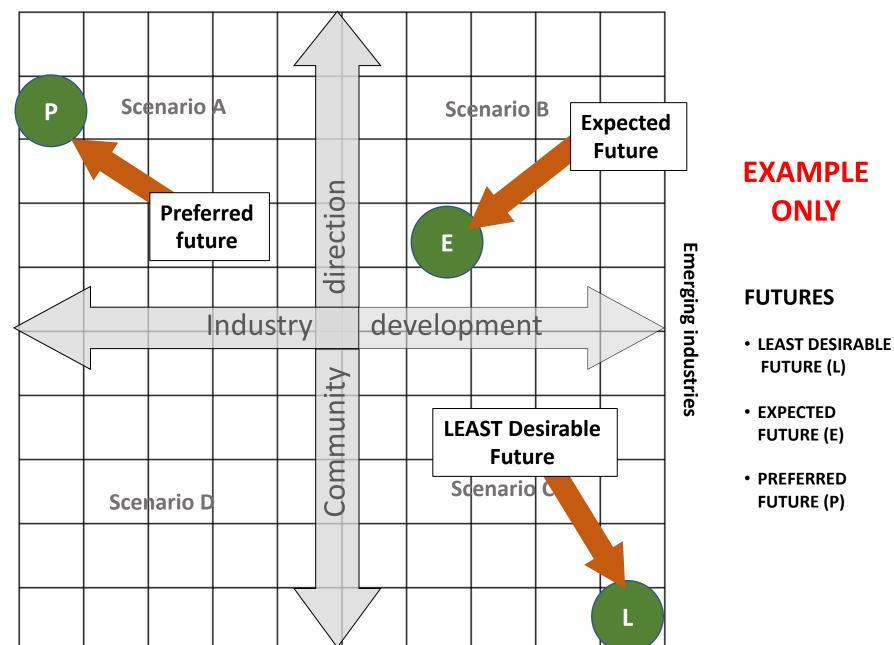
Lorain County Think-Tank Part 2

October 31, 2023

Future ready

Traditional industries


Responsive to needs

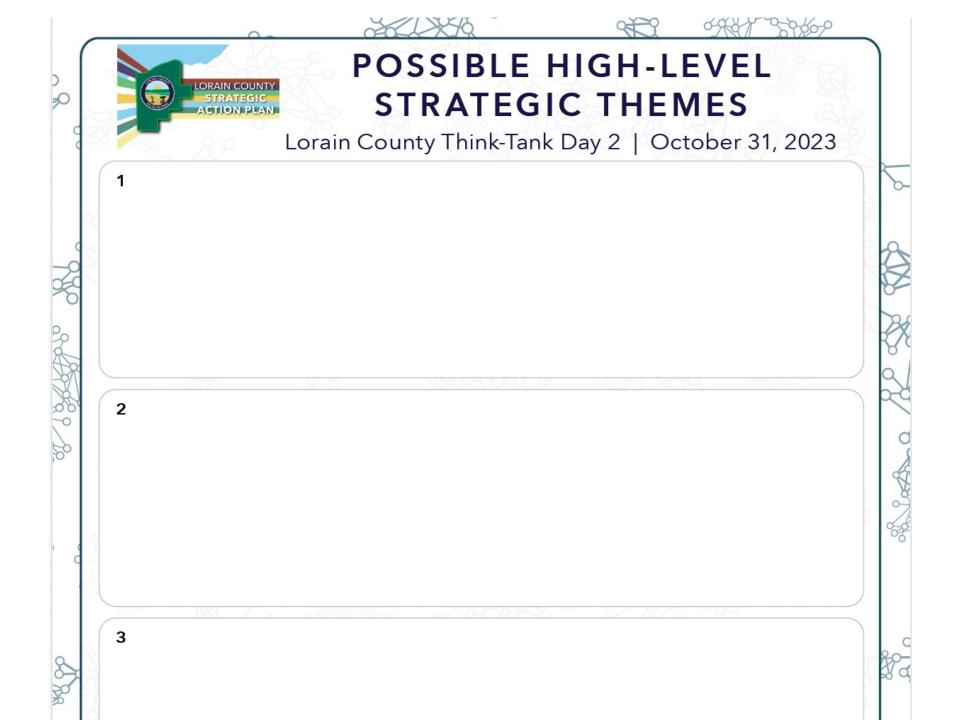


Future ready

Traditional industries

Responsive to needs

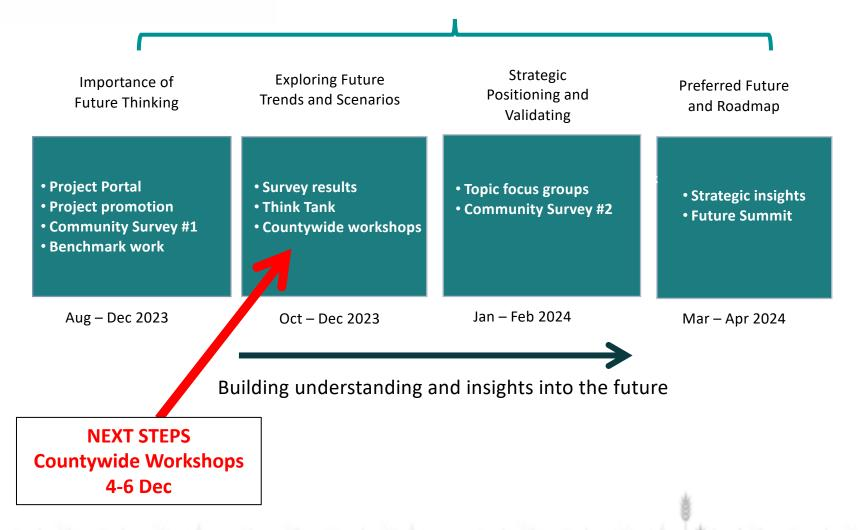








Project stages and opportunities to engage





Next Steps

Countywide workshops – 4,5,6 December

- 9:00am 10:30am
- Locations to be confirmed

- 1:00pm 2:30pm
- 3:30pm 5:00pm
- 6:30pm 8:00pm

